


The ATAR

HSC vs ATAR

- Performance vs Position.
- HSC marks = performance against the standards. This is your mark for the subject.
- ATAR = your position against all other students in NSW.
- Good performance does not guarantee a high position as you are compared to everyone in the state. Eg if you got a HSC mark of 80 but many students in the state got above 80 then your position (ATAR) for that subject would likely be lower than 80.
- The only thing YOU can control is your performance.



UAC

WHAT IS THE ATAR?

The Australian Tertiary Admission Rank is...

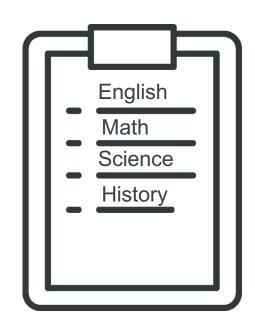
- Is a RANK not a mark out of 100.
- It's about POSITION.
- A number between 0.00 and 99.95.
- Used by universities to rank and select students.



ATAR ELIGIBILITY

 To get an ATAR you need at least 10 units of Board Developed courses during year 12 – these are HSC courses that are examined by the NSW Education Standards Authority (NESA).

- Your subject selection handbook and teachers will tell you which courses will count.
- Year 11- HSC requirements 12 units





ATAR CALCULATION

The ATAR is calculated at the end of year 12 using the scaled marks of 10 units of ATAR courses:

- The best 2 units of English
- The best 8 of the remaining units
 (can include up to 2 units of Category B courses)

l unit (English)	l unit (English)	l unit								
---------------------	---------------------	--------	--------	--------	--------	--------	--------	--------	--------	--



THE ATAR AND SCALING

- -Scaling is the first step in calculating the ATAR.
- -Marks need to be adjusted before we can calculate the ATAR because of the many different patterns of study and the many different students
- -This is done so no student is neither advantaged or disadvantaged because of their subject choice
- -UAC doesn't scale courses, we scale the students academic abilities within the course.



ATAR MYTHS

- It's a myth that choosing certain courses will automatically increase your ATAR.
- There is no magic formula for getting a good ATAR; it just depends on how well you've done in all your courses in comparison to other students.
- Studying courses that you are not good at or happy with may mean you won't do your best or achieve good marks.
- As long as you have chosen the courses you are good at and do well in, you will have the best chance of maximising your ATAR.





SUBJECT SELECTION

STEP 1: Think about your future.

Consider:

- your interests
- your future career
- courses you show an aptitude in
- courses that will prepare you for success at uni and beyond.

INTEREST + ACHIEVEMENT = SUCCESS



STILL NOT SURE? This site can be used as a tool to help however will not show subjects specific to our school.



Access at:

https://www.uac.edu.au/subject-compass/#/



YOUR FUTURE

Explore and research your FUTURE career and study options:

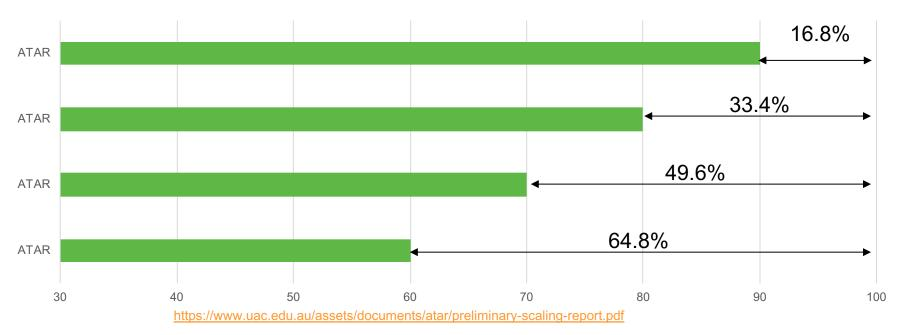
- What do you need to do to get where you want to go?
- What study areas and courses are on offer?
 - university, TAFE, college, work
- Which courses will help you reach your potential?
- What is your back-up plan?



2019 State ATAR Results

Median = 69.75

Last year close to 65% of those eligible for an ATAR achieved an ATAR of at least 60 or above.



There are many University courses that only require an ATAR of between 60-70. University may be more achievable than you think.

SUBJECT SELECTION

STEP 2: Consider the HSC courses on offer at your school

Is the course:

- of interest to you?
- a good foundation for success at uni?
- an ATAR course?

And does it satisfy any uni course prerequisites?



COURSE PREREQUISITES

Prerequisites

 HSC courses you must have studied before a uni will offer you a place in the course.

Assumed knowledge

- HSC courses the uni assumes you have studied before you start the uni course.
- Not a requirement for entry, but set you up to succeed.

Recommended studies

- HSC courses the uni suggests will prepare you for core first-year courses.
- Not a requirement for entry, but helpful.



SUBJECT SELECTION

STEP 3: Course checklist

- I have researched future careers and relevant courses.
- I have considered my abilities and interests.
- I have checked course prerequisites and assumed knowledge.
- ☐ I am interested and prepared to study hard in the HSC courses I've chosen.
- l've got a back-up plan.
- I am eligible to get an ATAR if I want one.

Now you're ready to make an informed choice.



UAC RECOMMENDS

- Don't choose courses because of a perceived ATAR or scaling as this could set you up for failure.
- Take on the highest level of study you can as this will help you better understand the course content at university.
- Always have a back-up plan.
- In addition to the ATAR, be aware that many institutions have admission requirements such as prerequisites, assumed knowledge and recommended studies as well as additional selection criteria.
- Study hard and be happy with your decisions.



WHAT IF?

What if I don't meet the course prerequisites?

YOU HAVE OPTIONS

You can still get an offer to a similar course that has no course prerequisites.

You may need to catch up on background knowledge through:

- bridging courses
- extra subjects within the course structure.

Remember, you must be ATAR eligible regardless of the HSC courses you choose.



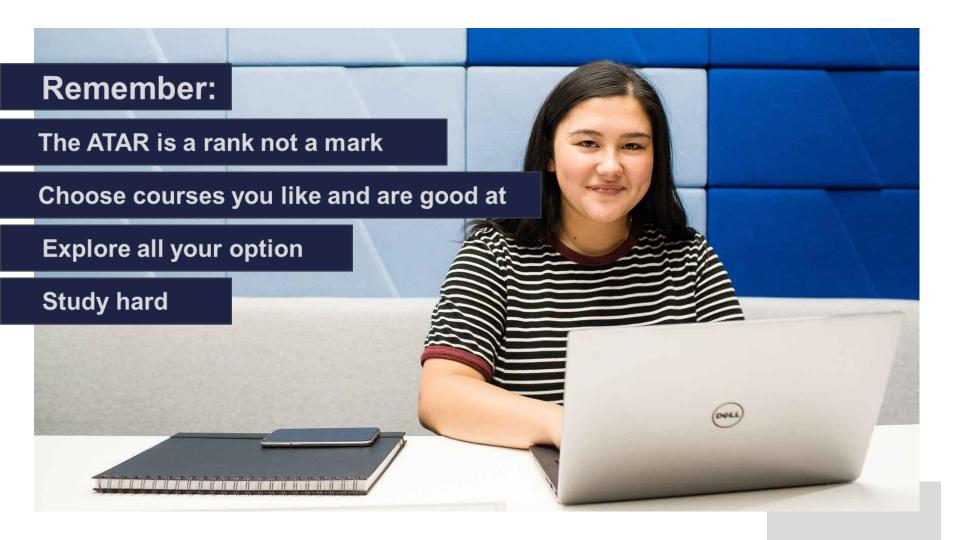
WHAT IF?

What if I don't get a high enough ATAR for entry into university?

GO TO YOUR PLAN B

- preparation courses at uni
- TAFE (TPC, Cert IV or Diploma)
- uni colleges
- private colleges.





CONNECT WITH













uacinfo